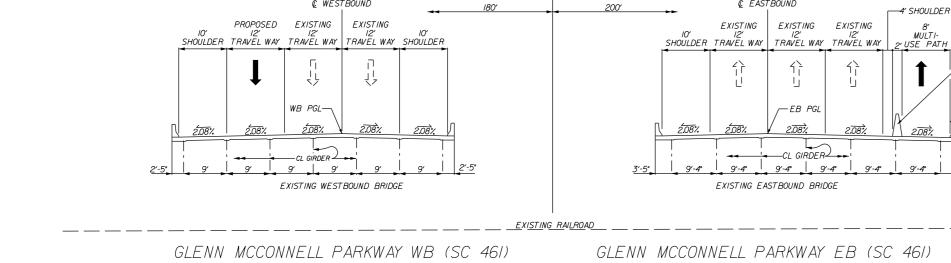


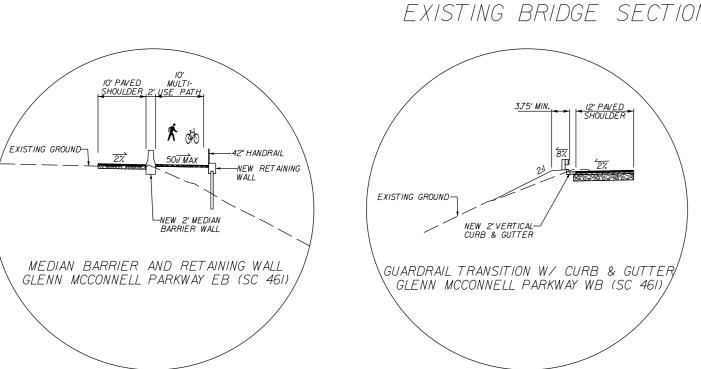
## LEGEND

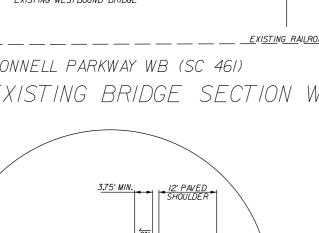
WETLANDS	WETLANDS
	NEW PAVEMENT
	RETAINING WALL
	PRESENT RIGHT-OF-WAY
	PROPERTY LINE
	CURB AND GUTTER
	MULTI-USE PATH (VARIES 8'-12')
	SIDEWALK (VARIES 5'-10')
	BRIDGE
	CONCRETE BARRIER WALL
	CONCRETE MEDIAN
	EXISTING PAVEMENT REMOVAL
	SIGNALIZED INTERSECTION

NEW BUS SHELTER LOCATION

11 -









GLENN MCCONNELL PARKWAY (SC-461) WIDENING & SHARED-USE PATH

